

Verification

•Definitions and Rules

•Relations to Specifications and ICD's

•Requirements Tracing

•Verification Methods

•Qualification Models and Testing

•Verification Documentation Formalities



Introduction

• Verification during Phase C/D mostly underestimated during proposal Preparation / contract negotiations: schedule delays, technical problems / late design changes

• Engineers like more creativity but not so much detailed formal proof that all requirements and Interface commitments are fulfilled; often forgotten in the begining

- Fault management
- Maintenance task

- GSE

•Depending on customer strength compromises can be "sold" later but one should never rely on that

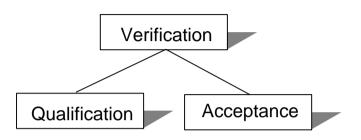
• Multiple examples in several programs where insufficient / wrong verification caused failures on -orbit or even complete mission loss

• Failures during specification generation (begin of program) cause verification problems at the end of the program



Verification Definition / Rules

- Definition: Verification is summary term for
 - Qualification activities
 - Acceptance activities
- Qualification



- Proof that <u>design</u> fulfills all applicable requirements (incl.manufacturing tolerances, lifetime effects) in all combinations
- Independent of serial number of Qualification Model; related to part number
- Acceptance (Related to serial number)
 - Proof that item (unit or system) is in accordance with qualified design and free of workmanship failures
- Principle agreement with ECSS-E-10-02



Resources Management

• In addition to specific requirements (orbit, up-/down-link data rates etc. generic critical requirements applicable to any space system: so called "Resources"

- Mass
- Electrical power
- Computer memory occupancy etc.

• Because of compliance importance (up to overall system/mission feasibility) generic resources control principles have been developed (continuous verification = Resources Management).



Specification Relations

• Systems engineering for a spacecraft: a very complex process involving several parties with different responsibilities:

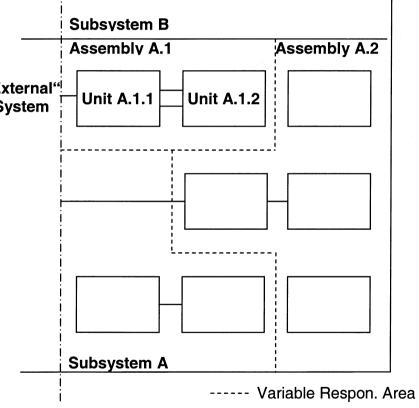
- Customer
- Subsystem / Assembly subcontractors
- Equipment / Software end item subcontractors
- Success of a design / development program
 - Fulfillment of customer requirements
 - Staying within costs / schedule

strongly depending on proper splitting of the "System" into lower level entities and continuous control of fulfillment of allocated requirements and Interface commitments (in ICD's).



Spacecraft System Definition

- Clear Responsibility Splitting:
- System level contractual barriers
 Subsystem B
 Assembly A.1
 Subsystem level for technically complex
 entities (e.g. Data Management
 Subsystem, Env. Control / Life Support)
 - Hardware units, software programs
 - Interface definitions:
 - Unambiguous / Complete
 - Controllable / Verifiable





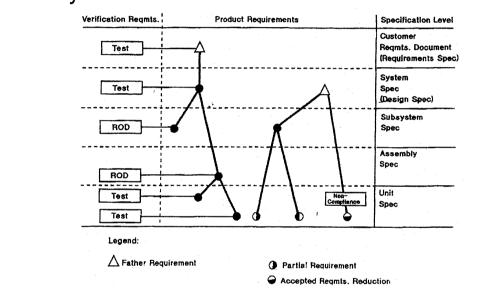
Specifications Set-up

- Different objectives for negotiation / contract signature for requirements
 - Customer: Minimum (e.g. mass) for contractor giving him margin versus upper level e.g. launch vehicle.
 - Contractor: Maximum versus customer for high <u>confidence</u> that requirements are met up to end of contract.
- Specifications to be complete
 - Mass: Attachment hardware / bonding straps, with/without fluids
 - Power: Within specified voltage range and within specified temperature range for all modes
- Responsibility more than one end item:
 - <u>Margin</u> to cover spec failures
- End item responsibility:
 - <u>Contingency</u> to cover uncertainties up to design finalization /acceptance

Qualification Reference: Specifications

- System to be split in subsystems, assemblies and units with unambiguous and objectively verifiable interfaces
- Specification /

Requirements tracing \rightarrow



- Quality of Specifications
 - -Tailored to products (i.e. not just copy of father requirements)
 - Non-ambiguous / complete interrelations
 - Verification method(s)



Requirements Trace Example



Change of authorized threshold settings shall only be possible in a procedurally controlled, stepwise (min. two steps) way and shall require verification of the new setting prior to release for execution in the system.

estec	estec COLUMBUS System Requirements Document – Space Segment						
		VERIFIC	ATION ME	THOD			
4. 5. 3. 7.		ID. No	FC	ASSY	REMARKS		
Space Station upon	ting emergency and warning events shall be transmitted by the APM to the detection of out of limits conditions in the associated parameters.	ID.54	T ROD				
4. 5. 3. 8.							
Thresholds shall be	adjustable and protected from inadvertent operations by 2-step command.	ID.1281	T ROD				
4. 5. 3. 9.							
Change of authorize (min. 2 steps) way a system.	d threshold settings shall only be possible in a procedurally controlled, stepwise nd shall require a check of the new setting prior to release for execution in the	ID.1282	T ROD				



AIVDB Trace Example Print-Out

Program: COLUMBUS VCD Title: Specification Number: COL-ESA-RQ-001 Specification Title: CSRD	Jss/Rev. 3/H	Date: 04 JUL 199 Phase: QUAL	DOC.: ISSUE: DATE: CI Identifier: 1213800-	PAG: 4
Level Spec_Number Req_Number S/N Header Req TEXT	RFW	Lev/Meth FC SS AS EQ	EXECUTION REPORTING Documents Documents	Remarks O/C VCB Ref:
4 COL-RIBRE-SPE-0094 4.1.1.176 . (PA&S § 3.18.3.1)(T)	COL-RFW-AI-0 031) <u>A</u>		0
5 COL-SS-A1-0008 4.1.1.108 • Derating. The derating of electronic and electrical components shall be performed according to ESA PSS 01-301 or SSP 30312.				-
6 SPE1216325 4.1.1.108 - Derating. (RQ-0003_3.10.11) The derating of electronic and electrical components shall be performed according to ESA PSS 01-301 [AD 2.1.1] or SSP 30312 [AD 2.3.21].		R		0
6 SPE1216328 4.1.1.108 - Derating, [RQ-0003_3.10.11] The derating of electronic and electrical components shall be performed according to ESA PSS 01-301 [AD 2.1.1] or SSP 30312 [AD 2.3.21].		A		Q COL-DOR-MN-0 2/00
6 SPE1216373 4.1.1.108 - Derating. [RQ-0603_3.10.11] The derating of electronic and electrical components shall be performed according to ESA PSS 01-301 [AD 2.1.1] or SSP 30312 [AD 2.3.21].		A		0 COL-DOR-MN-0 3/00
	1			1

Interface Control Documents (ICD's)

• Interface requirements defined by customer; normally paragraph 5 of specification or specific Interface Requirement Documents (IRD's)

• ICD's are based on interface requirements and grow gradually in line with design progress, i.e. in addition to the wider requirements range the design capabilities as well as additional data are included as deemed necessary by the custodian to ensure interface compatibility

• Interface Control Documents

• Describe <u>Actual</u> status at design level (i.e. <u>no repetition of interface</u> <u>requirements</u>!)

• Formally agreements between interfacing design responsibles under control of upper design level (= approval of design).

 ICD's <u>must</u> be verified as early as possible to ensure successful integration on upper level

•Verification method depending on selected design.

• ICD's are valid for EM and FM units except as explicitly stated



Verification Methods

- Qualification
 - Analysis
 - Review of Design (ROD)

(shall be final at PDR *) (shall be final at PDR *)

- Test
- Inspection

Note: "Similarity" maybe used for any method or the complete qualification

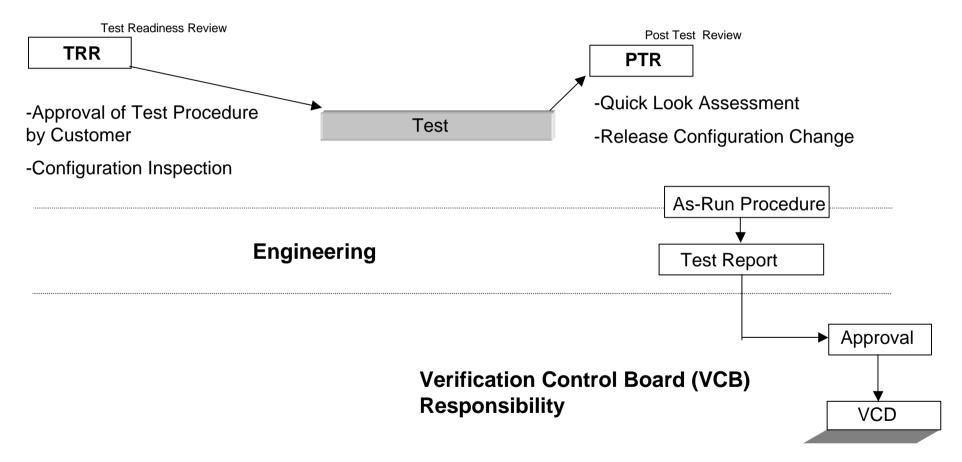
- ICD's have additional verification close-out options
 - Marking of ICD parameters on manufacturing drawings
 - Reference to acceptance test procedure
- Acceptance
 - Test
 - Inspection
 - Note: Acceptance criteria to be tailored to selected design to find especially workmanship failures

* As at PDR lower level design released for manufacturing of those units used for functional system qualification



Test Approval Flow

Test Review Board (TRB) Responsibility



Test Success Criteria Definition Options

I. After-Test-Evaluation

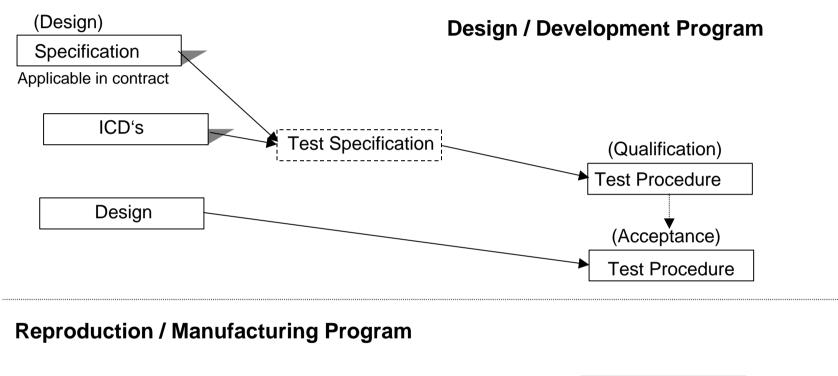
- Qual. Test success criteria / test procedure based an design specification data / limits
- As-run procedure extended by "Engineering evaluation" for:
 - Variations due to temperatures, min./max. supply voltages
 - Measurement tolerances
 - Manufacturing tolerances
 - Wear-out / degradation versus time etc.

II. Pre-Test-Evaluation

- Success criteria / test specification and / or procedure more stringent than specification or ICD, i.e. margins for tolerances, lifetime etc. are subtracted prior to test.
- No engineering evaluation necessary -> Prefered for Acceptance Tests
- Note: Option II is more efficient but critical for marginal performances; also customer approval of "extented" reqmts. prior to test



Procedure Relations







Qualification Model Philosophy

- Qualification Model
 - Identical Flight Model design and manufacturing
 - High-reliability parts as for FM
- EQM
- Identical Flight Model design and manufacturing
- Commercial parts
- EM

- Limited differences to Flight Model design (to be documented as EM/FM differences) and manufacturing

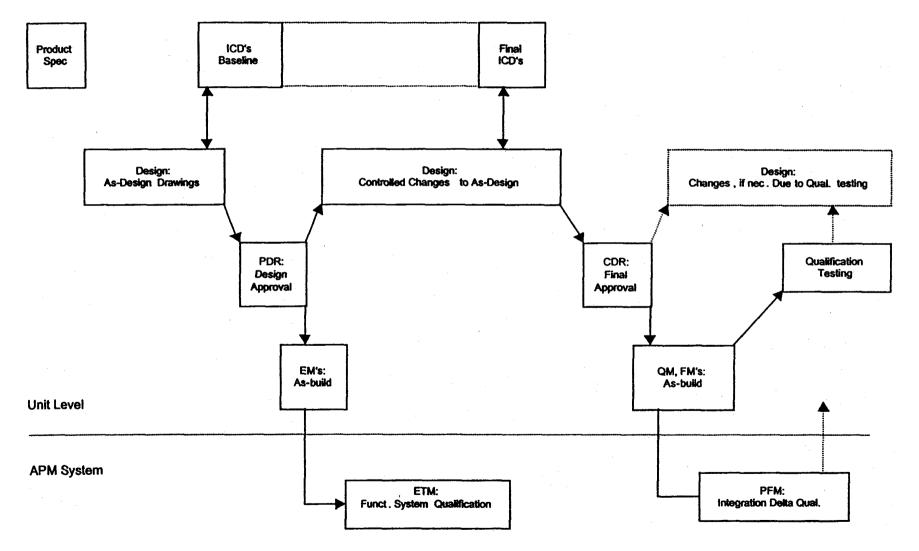
- Commercial parts
- Protoflight Model
 - Flight Model tested with reduced levels/test durations

- Acceptable for units with low complexity and/or similar to items qualified in different programs

Notes: • QM best from technical point of view but high costs and late results • EQM / EM needs extensive evaluations to proof that differences do not invalidate qualification objective.



System Level Qual Philosophy (Columbus)





CIDL-ABCL-EM/FM Differences List Relations

As-Design Documentation	ETM As-Build Doc.		
CIR:			
- CSRD/RFW's			
- SSMB/APM ICD			
- CCN's			
- etc.			
CID:			
- FM System Drawings (released at CI	R) - ETM System Drawings (released at PDF	R) - Number of installed units, e.g.	
- FM System Parts List	- ETM System Parts List	- 2 EM CMU's	
- FM System Test Procedures	- ETM System Test Procedures	<u>- 2 FM CMU's</u>	
- etc.		4 CMU's	
CIP:			
- FM Unit Drawings (released at CDR)	- EM Unit Drawings (released at PDR)	- Identification of serial items:	\land
- FM Unit Parts List		- EM CMU # 1	
- etc.		- EM CMU # 2	
		- etc.	
APM: FM	APM: ETM		As design vs.
	EM/FM Difference List		As build verification at Acceptance Reviews
	For EM CMU # 2		



EM/FM Differences Assessment

		Dok.Nr./No:	COL	-RIBRE-TN-1	440
astrium		Ausgabe/Issue:	2	Datum/Date:	19.07.2002
astruni		Oberarbtg./rev:	•	Datum/Date:	-
	COLUMEUS	Seite/Page:	17	von/of:	19

Equipment	Para.	Ref. To EM/FM Diff. Doc.	Impact on ETM Test Results (T40/T60) Yes No		Assessment/Remark EM to FM FFF difference	Reference to FM CIDL
ATU	4.2.1	N/A		X	FM type is integrated and flight suitable	N/A
CFA, IRFA, ISFA inclusive DPS	4.2.10	RD 2.2.3.5		x	<u>EU</u> : EM functionality in line with FM; <u>Fan motor</u> : No significant difference, for details see para 4.2.10	COL-SREM-LI-0055, Iss. 1/-
СТСИ	4.2.11	RD 2.2.4.1		х	No significant difference, QM is used for tesing	COL-KAY-LI-0046, Iss. 3/A
CTS	4.2.12	RD 2.2.3.5		х	EM identical to FM	*1; refer to para. 6.1
НСИ	4.2.13	RD 2.2.4.1		Х	No significant difference	COL-KAY-LI-0047, Iss. 3/A
CWSA	4.2.14	RD 2.2.3.5		Х	EU: EM functionality in line with FM	COL-SREM-LI-0056, Iss. 1/-
FSU	4.2.15	Not existing		Х	No significant difference	NVA
HS	4.2.16	RD 2.2.3.5,2.2.4.1		́х	No significant difference	COL-DOR-HS-LI-0009, 198, 4/7
IRSOV, ISSOV	4.2.17	RD 2.2.3.5		Х	EM identical to FM	COL-CTI+LI-0026, iss. 1/-
PPCS	4.2.18	RD 2.2.4.1		(X)	QM is timely not available; retest with representative model on PFM mandatory	N/A
PPOS	4.2.19	RD 2.2.4.1		(X)	QM is timely not available; retest with representative model on PFM mandatory	N/A
CDA	4.2.2	RD 2.2.3.5		Х	No significant difference	*1; refer to para. 1.2
PPRA	4.2.20	RD 2.2.3.5		Х	EM identical to FM	*1; refer to para. 1.3
TPS	4.2.21	RD 2.2.3.5,2.2.4.1		X	No significant difference	072530-154-553 (30.9.1999)
WDD	4.2.22	RD 2.2.3.5		X	EM identical to FM	*1; refer to para. 8.1
RVPS, VVPS	4.2.23	RD 2.2.3.5		Х	No significant difference	*1; refer to para. 9.1
TCV	4.2.24	RD 2.2.3.5		Х	No significant difference	Parts List 2357123-1 Rev. D
MLU, ELS, RPCS	4.2.25	Not existing		х	EM and STE identical to FM	
OSS	4.2.26	Not existing		х	EM identical to FM	
PDU	4.2.27	RD 2.2.3.1		Х	No significant difference	
PPSB	4.2.28	RD 2.2.3.2		Х	No difference	COL-CIR-CDL-1003, Iss. 2/A

Table 5-1: EM to FM difference List - Equipment Level Synthesis for Functional Qualification Test



Verification Management and Control

- Verification needs strict and formal control
 - Requirements / Spec coherence over all responsibility levels (product and verification requirements)
 - Verification activities definition and planning
 - Implementation of RFW's and DDR's
 - Close-out status accounting
 - Generation of VCD's and COQ's
- Technical Competence / know-how to "control" technical results by experienced System Engineers
- Should be separate organizational element



Verification Status Accounting

- Due to high amount of data and changes computerized AIVDB (Assembly, Integration and Verification Data Base) mandatory generating
 / maintaining the VCD (Verification Control Document)
- Nowadays several options available (DOORS etc)
 - "ReqTrace" from TRW used for Spacelab SW qualification status tracking
 - Spacelab VCD maintained manually
- For Columbus dedicated AIVDB developed during phase C / D; used on System Level (based on ORACLE with VCD extraction by ACCESS)

Attached Pressurised Module VERIFICATION CONTROL DOCUMENT

Dok.Nr./No:		COL-RIBRE-VCD-0030				
Ausgabe/Issue:	2	Datum/Date:	24.08.2004			
Überarbtg./rev:		Datum/Date:				
Seite/Page:	12	von/of:	833			

1213800-00----

CI No.:

Spec No.: COL-ESA-RQ-001

Title:

COLUMBUS System Requirements Document

Issue: 4 Rev: B Date: 15.01.2004

SPACE TRANSPORTATION

4.2.2

Primary structure and other non-replaceable items shall have the capability to remain functionally operational in-orbit for 15 years. All such items shall be accessible, inspectable and repairable in situ throughout their lifetime as required to restore system performance. This shall specifically include ORU interface hardware items which are part of a non-replaceable unit. Note (Requirement Clarification): Damage to sections of tubing is considered a non-credible failure. However, the repair of leakage due to maintenance of tubing loops and possible damage (e.g. thread damage) is required. There will be some nonremovable items which cannot be gualified against 15 years but somewhere between 15 and 10 years based on existing gualification data.

Spec	require	emen	t									
		Veri M	ficati etho			Closeout Docs		RFWs/DDRs	VCB Reference	Close-	Remarks	
Para	FC	C SS	A	S EQ						status		
4.2.2	T		Α	A	COL-RP-AI-0094(1) COL-TN-AI-0150(1) COL-TN-AI-0160(4) COL-TN-AI-0205 Is: COL-ASA-TR-0003 COL-RP-AI-0204 Iss COL-RP-AI-0248 Iss) lss 4/2) lss 4/4 s 2/1 lss 2/- s 1/-			COL-RFW-AI-0028	COL-RIBRE-MIN-0106-04*	Р	ESA pending. QDs and Cold Plates are addressed in COL-TN-AI-0150 and COL-TN-AI-0160.
COLUMBUS S	ystem I	Requ	irem	nents D	Document 4.2	2.2	Lowe	er Level close-	out material		-	
CIID	Pro	duct				Spec. Para		RFWs	Close-out Docs		R	emarks
1083735	Fire A	Annur	nciati	on and	Suppression Panel	4.1.7.78	А		COL-RP-AI-0192 Iss	02/-	M	Ē
						6.1.9.1.2	R		COL-TN-AI-0160 Iss	04/02	OL	
						6.1.9.1.2	R		4000CA200 lss -/-		OL	
1216270	Conc	densir	ng He	eat Exch	nanger Assy	3.1.1.1	Т		COL-SEC-TN-0015(1) Iss 1/-;complete			
						3.1.1.1	Т		COL-SEC-RP-0021(
						3.1.1.1 T			COL-SEC-LI-0007(1)			
						4.1.7.78	A		COL-SEC-RP-0021		M	Ē
1216293	N2 Si	upply	Line	1		3.1.1.1	T		COL-KAY-TR-0068(
						3.1.1.1	I T		COL-KAY-TR-0101			
						3.1.1.1	і т		COL-KAY-TR-0055(,		
						3.1.1.1	і т			3) Iss 01/00;AnnexA/B		
						3.1.1.1 3.1.1.1	і т		COL-KAY-RP-0032 COL-KAY-RP-0016			
						3.1.1.1 3.1.1.1	T		COL-KAY-RP-00161 COL-KAY-RP-00071			
						J.I.I.I				JJ UT U, J.Z		00 -£ 00



-



Dok.Nr./Doc.No.: COL-RIBRE-RFW-0175

Ausgahe/Issue: 1/-Cherarbig/Rev.: A Seite/Page: 1 Datum/Date: Datum/Date: vordof:

09.01.2002 18.04.2002 2

Request for Waiver (RFW)

4) INITIATOR OF WAIVER		(5) IN	ITIATED BY		(5) IN PRODUCTIO	
CONTRACTOR: ASTRIUM ORGANIZATION: IO 41	NAME:	D.Lepand		[x] YES [] NO		
7) S/S AFFECTED	(8) Ci	AFFECTED (9) M	ODEL/VERSION		(10) SERIAL/LOT N	
хсми	CI: 1 08	3703	PFM	S71		
11) ROMT. DOCUMENT AFFECT	ED					
DOCUMENT NUMBER, ISS/R ESA RQ001 4/-	EV	DOCUMENT TITLE:			ARAS/ROMT. ID:	
		COLUMBUS Syst. F	Requirement Document	4.7.6.1/ID	55; _	
12) OTHER RELATED DOCUME	NTS AFFECI	ED				
DOCUMENT NUMBER, ISS/R		DOCUMENT TITLE:		AFFECTED P	ARAS/ROMT. ID:	
COL-RIBRE-SPE-0101, 1/ E	6	PA / Safety Specifi	ication	3.7.17		
13) SIMILAR PREVIOUS RFW (14)REW AF	ECTS:	(15) CLASS			
COL-RIBAG- AFW -0	×136	[X] SYSTEM	[] SUBSYSTEM	x]EQUIPME	VT []1 []2	
16) DETAILS The data connectors J95, J9	96, J105, J1	06, j115 and j125, a	s shown in the attachme			
16) DETAILS	76, j105, j1 cases two	06, J115 and J125, a adjacent connectors	s shown in the attachme			
16) DETAILS The data connectors J95, J9 requirements 4.7.6.1. In all	76, j105, j1 cases two	06, J115 and J125, a adjacent connectors	s shown in the attachme			
16) DETAILS The data connectors J95, J9 requirements 4.7.6.1. In all XCMU connector keying is p	of, j105, j1 cases two provided on orovided on	06, J115 and J125, a adjacent connectors attached drawing ction shall be possib	is shown in the attachme have the same keying. le):	ent violates the	referenced CSRD	
16) DETAILS The data connectors J95, J9 requirements 4.7.6.1. In all XCMU connector keying is p (17) JUSTIFICATION To CSRD para 4.7.6.1 (no we Nominal and redundant con	rong conne nectors of	06, J115 and J125, a adjacent connectors attached drawing ction shall be possib modules have the sa	is shown in the attachme have the same keying. le): me keying due to possib	ent violates the i	referenced CSRD	

(18) DISPOSITION

AUTHORITY	ENGINEERING	PRODUCT ASSURANCE	PROJECT MANAGER/ CCB CHAIRMAN	DISPOSITION	CONF. MGMT.
CONTRACTOR EQUIPMENT LEVEL DATE:					
CONTRACTOR SUBSYSTEM LEVEL			21 11		<i></i>
CONTRACTOR SYSTEM LEVEL DATE:	15,4,02	Jo price	23 April 1	Approved-	SMD 24-4-2
CUSTOMER DATE:	A Fleiter	102.02.05	mak.	AppRoJED	Gide 104
CM FORMS COF Waiver-97 do	-	V 34	er bert beriet (P -) -).	γræger i til græne gæsterie	



Document/Design Development Record (DDR) To ESA

(2) CI Nomenclature	(3) CI Number	(4) Affected organisation			
Columbus APM	1211382	ESA			
(5) Document title	(6) DocId., iss/rev	(?) Production affected?			
APM Human Factors Engineering Requirements	COL-ESA-RQ-013 Iss.3, Rev.E	[X] NO [] YES			

(8) Description of proposed interpretation/detailization/clarification

(Paragraph/Issue/rev if necessary)

1. Colour temperature, para 8.4.3

It is assumed that the space station common luminaries fulfill the changed colour temperature.

2. EVA (IVA) Connectors Spacing, para 13.6.3.2

The new requirement is more restrictive than for the ISS asking for 360° clearance around the connectors (ISS: 270°). It is assumed that ESA changes requirement in accordance with approved ISPR Utility Panel lay-out PIRN.

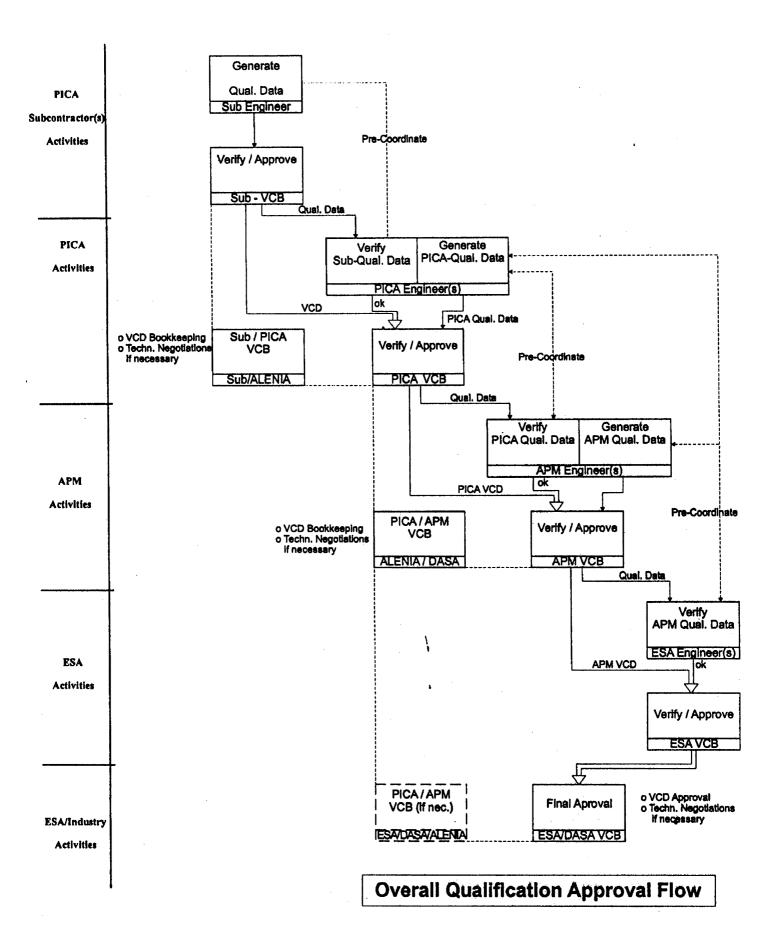
(9) Reason/Initiated by

COL-ESA-ECR-024, COL-RIBRE-CCN-1034

(10) Instruction

The revised doc is accepted with above assumptions (box 8)

Signatures: (11) Author of DDR	(12) Systemeng. responsible	(13) Project manager
7.	Porp. 4. 11,98	10.11.68 film
ESA disposition: (14) Disposition	(15) Technical responsible	(16) Project manager
Agreed: X Rejected: [] - Rationale:	Engineering: 47/2022 2000 PA/S: 27.11.98	AS AD Linice.
(17) Implementation/Close out reference		/,,
	Date:	Signature:



CERTIFICATE OF QUALIFICATION										
Cl. No. : 108		CI. Spec. no : COL.RIBRE.SPE.0010 Issue/Rev : 6 CI. Nomenclature: Data Management Sub-System								
Part No. :	No.: Model/Serial No: EM V2.1/V4.0									
The following is certified :										
1. All exceptions listed against lower level certifications have been resolved and closed out.										
2. The it	2. The item has successfully been qualified against all requirements of specification(s):									
DMS	sub/system s	pecification :	COL	RIBRE.SPE	2.0010 issue 6	•				
and in	accordance	with the associate	d methods/process	es as docume	nted in the relate	ed .				
	ication erification S	Control	Document DMS	S.MMT.VCD	.0002 issue 5					
3. The i l	om has succe	s sfully passed all	safoty rolated tests	₩ Not Âj	oplicable at S/S	leve/				
4. All ha are cl		ed in the Safety A	Analyses are elimin	nated or contro	olled and all Ha	zard Reports				
			performed with th DMS.MMT.COL			s with the				
6. Each or by	deviation from a contractual	n the specificatio waiver.	hdrawing has bee	n approved by	y the Material R	eview Board				
	tem has succe ted in :	ssfully performed	l its specified func	tion in the into	egrated flight co	nfiguration, as				
		. • . •			•					
	DMSS	contractor	Prin	nè	E	SA				
	Name	DATE	Name	DATE	Name	DATE				
Engineering	M	10.2.02		·		•				
PRODUCT	M	- 13,2.02				26 of 38				



()

 \bigcap



1

Certificate of Qualification

CI No	.:	CI Spec No.:	CI Nomenclature:	
ļ	1211382	COL-ESA-RQ-001, lss. 4, Rev. B	Columbus/A	PM System
Re	specting also changes and addition	s made to the item since issue of the low	er level Certificate	Exceptions
	Qualification the following is certi-			
1.	All exceptions against lower leve	el certifications have been resolved and c	losed out.	Annex 1
2.	The item has successfully been q	ualified against all requirements of speci	fication(s):	Annex 2
1	a) COL-ESA-RQ-001, 4/B	• • •		
l		n plus errata sheets 04.11.03, 15.01.04, 2	23.03.04	
l	· · · · · · · · · · · · · · · · · · ·	5/E (for COL-ESA-RQ-014, 2/E)		
1	d) SSP 41150, Rev. H: IRD			
1	e) SSP 41152, Rev. D: ISPR			
		F: Rack to Press. Logistics Module ICD		
		: CBM to Press. Elements ICD		
	0,	: Common Hatch & Mechanisms to Pres	s. Elements ICD	
1	in accordance with the associated	l methods/processes as documented in th	e related	
	Verification Control documents:	i methous processes as documented in a	le refuted	
	a) COL-RIBRE-VCD-0030,	2/A		
	b) COL-RIBRE-VCD-0031,			
	c) COL-RIBRE-VCD-0032,			
1	d) COL-RIBRE-VCD-0033,			
}	e) COL-RIBRE-VCD-0034,	2/A*		
1	f) COL-RIBRE-VCD-0035,	, 2/A		
	g) COL-RIBRE-VCD-0036			
	h) COL-RIBRE-VCD-0037,			
	* Verification methods as define	d in COL-ESA-RQ-032, 2/E		
3.	The item has successfully passed	l all safety-related tests.		Annex 3
4.		ty Analyses are eliminated or controlled	and all Hazard	Annex 4
	Reports are closed.			
5.		een performed with the result that the ite	em complies with	
	the contractual baseline as per C	IDL COL-RIBRE-CDL-0002, iss. 3/A.		
	Differences between the configu	ration used for system qualification tests	and the released	
	design have been identified and the qualification objectives.	judged by the Test Review Board as hav	ing no impacts on	
6.	Each deviation from the specific	ation/drawing has been approved by the	Material Review	Annex 5
	Board or by a contractual waive			
L		~~~~~~~~~~~~~~~~~~~~~~~~~~~~~~~~~~~~~~~		

Contractor	Prime	ESA
Engineering: N.A.	Engineering: Vory 22011	Engineering:
Date:	Date: 1,10,2004	Date:
PA: N.A.	PA:	PA:
Date:	Date: 10.2004	Date:

Astrium GmbH Space Infrastructure, Bremen - All Rights Reserved - Copyright per DIN 34





2

Seite/Page:

of

6

Certificate of Qualification

CI No.:	CI Spec No.:	CI Nomenclature:
1211382	COL-ESA-RQ-001, Iss. 4, Rev. B	Columbus/APM System

<u>Annex 1</u>: Exceptions against lower level Certificates of Qualification

The following lower level Certificates of Qualification are not completed (for details see section 3 of volume 1 of the QR 2 Data Package):

CI Item Status/Remarks To be finalized, some RFW's open PICA 1235173 **WPA** 1216187 To be finalized, some RFW's open Hydrocyclone 157115 To be prepared (OSE) CP 1216222 To be finalized ECLSS 1081612 Exceptions open **PPOS** PAD-05 open 1216237 CHX Delta vibration qualification open; no issue expected (COL-RP-AI-1216270 0104, iss. 5/-, appendix N) HCU 1216327 COL-DOR-RFW-0235 open MMU 1235142 Delta qualification for Winchester replacement by Solid State Memory open HRM 1235108 Delta qualification for "Enhancements" open HUB/LAN Switch Delta qualification for "Enhancements" open 1235143 VDPU To be finalized 1235172 PBU 1138547 Design/qualification of Power Branching Unit for supply to Ext. P/L Parking interface was delayed due to programmatic reasons To be provided by NASA Laptop/Power TBD converter





 COL-RIBRE-COQ-0001

 Issue:
 2 / A

 Datum/Date:
 01.10.2004

Seite/Page: 3

of 6

Certificate of Qualification

CI No.:	CI Spec No.:	CI Nomenclature:
1211382	COL-ESA-RQ-001, Iss. 4, Rev. B	Columbus/APM System

Annex 2: Open Qualification Items

For all customer requirements documents, which are the qualification reference, 100% close-out has not been achieved yet. For the following line items industry has still to provide formal qualification evidence (detailed in the related VCD's).

ADS SPACE TRANSPORT		Log o	of open item Status S		ns COL-RIBRE-COQ-0001, 2/A
Open Item	Exception	Actionee Due Date	Exception Sheet Prep Date	Close-Out Date	Resolution of Exception
	COL-ESA-RQ-001: CSRD				
2.1	10.1.11	EADS tbd	01.10.2004		Partially open:. Data on fluid connectors open.
2.2	10.1.8	EADS tbd	01.10.2004		Partially open: Data for ASCU and PFM integration stand open.
2.3	10.2.1	EADS tbd	01.10.2004		Partially open: Data for GLTS open.
2.4	11.1.3	EADS tbd	01.10.2004		Open: Lower level to be provided
2.5	11.2.1.2.2	EADS tbd	01.10.2004		Open
2.6	11.6.3.1	EADS tbd	01.10.2004		Open: -Procedure: Generic P/L I/F Module: GEN PL 028; -Test planned in Nov. 2004
2.7	4.4.1.1	EADS tbd	01.10.2004		Open: Test planned up to end 2004
2.8	4.4.2.3	EADS tbd	01.10.2004		Open
2.9	4.4.4.2	EADS tbd	01.10.2004		Partially open: Data for fluid fault propagation part open
2.10	4.5.1.3	EADS tbd	01.10.2004		Status: 1. Verification of "A" at FC-level: Closed by COL-RIBRE-TN-1713 2. Verification "T" at FC-level: Agreed with ESA open for FAR I 3. Verification "T" at Assy-level: OPEN
2.11	4.5.20.2	EADS tbd	01.10.2004		Partially open: Flaking paint / MRB not conclusive yet

 \bigcirc

 \bigcirc





of 6

Certificate of Qualification

CI No.:	CI Spec No.:	CI Nomenclature:
1211382	COL-ESA-RQ-001, Iss. 4, Rev. B	Columbus/APM System

Annex 4: Hazard Reports

All Hazard Reports are available though some are not yet finalized as shown on the following page.

In several cases the verification has to be completed (Safety Verification Tracking Log).

DS SPACE TRANSPOR	TATION	Log o	f open items Status Sł	COL-RIBRE-COQ-0001, 2/A	
Open Item	Exception	Actionee Due Date	Exception Sheet Prep Date	Close-Out Date	Resolution of Exception
4.1	ELE-0001 not signed	NASA Jan.2005	01.10.2004		Closure of NASA action SRP-03-043
4.2	HEC-0001 not signed	NASA tbd	01.10.2004		Approval of CBCS assessment
4.3	HEC-0005 not signed	NASA tbd	01.10.2004		Approval of CBCS assessment
4.4	HEC-0007 not signed	NASA tbd	01.10.2004		Approval of CBCS assessment
4.5	HEC-0010 not signed	NASA tbd	01.10.2004		Approval of CBCS assessment
4.6	HUM-0005 not signed	ESA tbd	01.10.2004		Approval of COL-RFW-AI-0094
4.7	MAT-0004 not signed	ESA tbd	01.10.2004		Approval of PIRN COL-RIBRE-SPE-0164-PIRN-0024
4.8	PRE-0001 not signed	NASA tbd	01.10.2004		Approval of CBCS assessment
4.9	STR-0001 not signed	NASA tbd	01.10.2004		1.Review EPF latch mech.assessment 2.Acceptance that no NDI test performed after proof-test
4.10	STR-0004 not signed	NASA tbd	01.10.2004		Approval of CBCS assessment
4.11	TEC-0002 not signed	EADS-ST end Nov. 2004	01.10.2004		Update cause 9 wrt hydrocyclone
4.12	TEC-0003 not signed	NASA tbd	01.10.2004		Approval of CBCS assessment
4.13	TEC-0004 not signed	NASA tbd	01.10.2004		Approval of CBCS assessment

 \bigcirc

 \bigcirc

Annex 342 Of age 1 of 1





COL-RIBRE-COQ-0001 Issue: 2/A Datum/Date: 01.10.2004

of 6

Certificate of Qualification

CI No.:	CI Spec No.:	CI Nomenclature:
1211382	COL-ESA-RQ-001, Iss. 4, Rev. B	Columbus/APM System

<u>Annex 5</u>: Deviations against specifications/drawings

Open Request For Deviations (RFW's) are presented and assessed in the following pages.

SPR's/NCR's are presented and assessed in the QR 2 Data Package volume 1, para. 2.3/2.4.

SPACE TRANSPOR		COL-RIBRE-COQ-0001, 2/A			
Open Item		Actionee Due Date	Exception Sheet Prep Date	Close-Out Date	Resolution of Exception
5.1	COL-DOR-RFW0215 open	Alenia 29.10.2004	01.10.2004		Update RFW based on ECS re-test results
5.2	COL-DOR-RFW0220 open	Alenia 29.10.2004	01.10.2004		Update RFW based on ECS re-test results
5.3	COL-DOR-RFW0230 open	EADS-ST mid 2005	01.10.2004		Implement colour coding and update RFW based on ECS re-test results
5.4	COL-DOR-RFW0235 open	ESA tbd	01.10.2004		Approve RFW
5.5	COL-MT-RFW0109 open	EADS-ST 29.10.2004	01.10.2004		Update RFW identifying ESA verification reqmts. differences
5.6	COL-MT-RFW0110 open	EADS-ST 29.10.2004	01.10.2004		Update RFW identifying ESA verification reqmts. differences
5.7	COL-MT-RFW0146 open	ESA tbd	01.10.2004		Approve RFW
5.8	COL-MT-RFW0147 open	ESA tbd	01.10.2004		Approve RFW
5.9	COL-RFW-AI-0094 open	ESA tbd	01.10.2004		Approve RFW
5.10	COL-RFW-Al-0105 open	Alenia 29.10.2004	01.10.2004		Update RFW as requested by ESA
5.11	COL-RFW-AI-0130 open	ESA tbd	01.10.2004		Approve RFW
5.12	COL-RFW-AI-0134 open	Alenia 29.10.2004	01.10.2004		Update RFW as requested by ESA
5.13	COL-RIBRE-RFW0191 open	ESA tbd	01.10.2004		Approve RFW
5.14	COL-RIBRE-RFW0218 open	ESA	01.10.2004		Approve RFW

 \cap

 \bigcirc



Acceptance

- Certificate of Acceptance (COA) for each serial number:
 - Configuration identical to "Qualified Design, CIDL
 - Reference to COQ approved by customer
 - Acceptance activities performed in accordance with <u>approved</u> test procedure successful
- COA to be countersigned by customer as close-out for DIL line item
- Certificate of Conformance
 - Formal/legal declaration
- Detailed contents of documents differ depending an company standards; quite different approach for American items





Réf. /Doc.No.: COL.SXT.COA.0011 Ed. /issue : 1 Date/Date : 15/09/2001 Rév. /Rev.: Date/Date : y:2 Page/Pa

age:	1	Sur /	0

		CER	TIFICATE	EOF	ACCEPT	ANCI		
2)	and tested in ac	cordance	with released engi	ineering da	or acceptance has la ta and complies in ons of this certificat	all respec	ufactured, a ts with cont	issembled ractual
3)	CI. NO.	(4)	CI. SPEC.	NO.		(5)	Cl. N/	ME
235	5086	co	L.RIBRE.SPE.C)085 Issu	e 2 Rev. D	PD	U į	
6)	PART NO. C22380CA01		INDEX	(7) SE FM	RIAL NO. 11	(8) 194 L	ACCEPTA S-7400	NCE LEVEL
						1	2	3 X 4
T	HE FOLLOWING	IS CERT	IFIED:				(10) EX	CEPTIONS
9) 1.	All exceptions listed a Except open work list			have been r	esolved and closed o	ut.	VIA	}
2.	Qualification of the ite COL.SXT.VCD.003 Is			nd recorded	In		10	E
3.	A Configuration Inspe baseline.	ection has b	een performed and	the item con	nplies with the contrac	:tual	0	К
4.	Each departure from Board or by contract		in and drawing has b	een approve	ed by the Material Rev	view	Part RLOI	l Sect 10.3
5.	Hazards identified in	Safety Ana	lyses are closed or a	accepted as	controlled residual ha	zards.		ĸ
6.	Acceptance testing in completed and all dis				e has been successfu	lly	20	E
7.	The Acceptance Dat is available for shipm				sue 1 Rev complet	e and	0	K
8.	Open work/test and i transfer to the user s		non-conformances d	lefined in the	ADP are acceptable	for	-	K
9.	Packaging and shipp	bing arrange	ements are defined a	ind agreed a	s per		Deliv COL.S	very Ins XT. RP. 0
i	The undersigned ce n the Log of Except	rtify that al lons witho	l exceptions listed ut degradation of t	can be sat he required	tisfactorily resolved 1 CI performance.	at the pla		***************************************
	LOWER TIER SUBCONTRACTOR	DATE	ALCATEL	DATE	ASTRIUM	DATE	ESA	DATE
	DUCT/ ALITY ASSURANCE	13/09/51	S.2. D.	19.09.0h	W. Hoffersun			
	JECT JAGEMENT	19/09/01	Eff.					



ORIGINAL EN ROUGE

COLUMBUS

Ret. TDoc. No.: COL.SXT.COC.0011

Date/Date :

Ed. /Issue : 1 **Date**/Date : 15.09.2001 **Rév.** /Rev.: - **Date**/Date : -Rév. /Rev.:

Page/Page: 1 Sur / Of : 1

CERTIFICA	TE OF CO	NFORMANCE	
Nomenciature	Specification Numb	er	
PDU	COL.RIBRE.SPE.008	5 Issue 2 rev. D	
Drawing/Identification Number	Serial Number	Model	
C22380CA01	FM1	FM	
Ci Number	Contract Number		
1235086	C.CD.SEXI.22 Issue 2		
	k		
CERTIFICATION:			
We certify that the produc engineering documents, t production and has been The product Status is doc Acceptance Data Packag	he quality requiremen inspected and accept cumented in the pertine	ent.	

Prepared by: S. BERNA

Dept: BO/EI/OC .

Date: 14/09/02.

Approved by: S. ZANINOTTI

Dept: Q/EVA

Date: 14/0 9/01

37 of 38



Summary

o Fulfillment of all applicable requirements and ICD agreements by all deliverable items has to be rigorously controlled

o Effort for Requirements/Verification Management and Control very high

o Computerized tools allow for efficiency increase and failure avoidance (cost avoidance)

o For improvement: Cooperative entry of data and common useage of Requirements / Verification Data Base on all levels improves team cooperation and Program success